A. General Informatio

A0	Respondent	Information	(Not for Publication)	
AU	respondent	mormation		

tional Research
du
e

No

Are your responses to the CDS posted for x Yes reference on your institution's Web site?

If yes, please provide the URL of the corresponding Web page:

https://www.tamuc.edu/department-of-institutional-effectiveness-and-research/research/

A0A We invite you to indicate if there are items on the CDS for which you cannot use the requested analytic convention, cannot provide data for the cohort requested, whose methodology is unclear, or about which you have questions or comments in general. This information will not be published but will help the publishers further refine CDS items.

Address Information **A1**

Name of College/University:	Texas A&M University- Commerce
Mailing Address:	PO Box 3011
City/State/Zip/Country:	Commerce, TX 75429
Street Address (if different):	2600 South Neal St.
City/State/Zip/Country:	Commerce, TX 75429
Main Phone Number:	888.868.2682
WWW Home Page Address:	www.tamuc.edu
Admissions Phone Number:	903.886.5000
Admissions Toll-Free Phone Number:	
Admissions Office Mailing Address:	PO Box 3011
City/State/Zip/Country:	Commerce, TX 75429
Admissions Fax Number:	903.468.8698
Admissions E-mail Address:	admissions@tamuc.edu
If there is a separate URL for your school's online	application, please specify:
· ·	

If you have a mailing address other than the above to which applications should be sent, please provide:

A2 Source of institutional control (Check only one):

X	Public Private (nonprofit) Proprietary	
A3	Classify your undergraduate institution:	
X	Coeducational college Men's college Women's college	
A 4	Academic year calendar:	
X	Semester Quarter Trimester 4-1-4 Continuous Differs by program (describe):	If your academic year has changed because of the COVID-19 pandemic, please indicate as other below.
	Other (describe):	

A5 Degrees offered by your institution:



A6 Diversity, Equity, and Inclusion

If you have a diversity, equity, and inclusion office or department, please provide the URL of the corresponding Web page:

B. ENROLLMENT AND PERSISTENCE

B1 Institutional Enrollment - Men and Women

Provide numbers of students for each of the following categories as of the institution's official fall reporting date or as of **October**

- Note: Report students formerly designated as "first professional" in the graduate cells.
- · For information on reporting study abroad students please see: This Document at NCES.GOV
- If your institution collects and reports non-binary gender data, please use the "Another Gender" category.
- In cases where gender information is not provided, please distribute across the two-binary categories.

	FULL-TIME			PART-TI	
	Men	Women	Another Gender	Men	Women
Undergraduates				-	
Degree-seeking, first-time, first-					
vear	332	549	0	29	51
Other first-year, degree-seeking	158	158	0	56	92
All other degree-seeking	1,193	1,957	0	792	1,094
Total degree-seeking	1,683	2,664	0	877	1,237
All other undergraduates enrolled	61	61	0	212	406
Total undergraduates	1,744	2,725	0	1,089	1,643
Graduate					
Degree-seeking, first-time	130	156	0	241	321
All other degree-seeking	169	313	0	678	1445
All other graduates enrolled in	0	1	0	21	78
Total graduate	299	470	0	940	1844
Total all students	2,043	3,195	0	2,029	3,487

GRAND TOTAL ALL STUDENTS	10,754
Total all graduate	3553
Total all undergraduates	7,201

B2 Enrollment by Racial/Ethnic Category.

Provide numbers of undergraduate students for each of the following categories as of the institution's official fall reporting date or **2022**.

- Include international students only in the category "Nonresidents."
- Complete the "Total Undergraduates" column only if you cannot provide data for the first two columns.
- Report as your institution reports to IPEDS: persons who are Hispanic should be reported only on the Hispanic line, not under any race, and persons who are non-Hispanic multi-racial should be reported only under "Two or more races."
- New guidance from IPEDS for reporting aggregate data:

Racial/ethnic designations are requested only for United States citizens, residents, and other eligible non-citizens. Eligible non-citizens include all students who completed high school or a GED equivalency within the United States (including DACA and undocumented students) and who were not on an F-1 non-immigrant student visa at the time of high school graduation.

More information about other eligible (for financial aid purposes) non-citizens is available at https://studentaid.gov/understandaid/eligibility/requirements/non-us-citizens.

Nonresident - A person who is not a citizen or national of the United States and who is in this country on a student visa or temporary basis and does not have the right to remain indefinitely. Do not include DACA, undocumented, or other eligible noncitizens in this category.

NOTE - Nonresidents are to be reported separately, in the boxes provided, rather than included in any of the seven racial/ethnic categories or in race/ethnicity unknown.

	Degree-Seeking First-Time First Year	Degree-Seeking Undergraduates (include first-time first-year)	I otal Undergraduates (both degree & non-degree- socking)
Nonresidents	10	136	137
Hispanic/Latino	279	1,635	1,779
Black or African American, non-Hispanic	258	1,298	1,329
White, non-Hispanic	281	2,588	3,015
American Indian or Alaska Native, non-Hispanic	2	17	21
Asian, non-Hispanic	17	135	160
Native Hawaiian or other Pacific Islander, non-Hispa	1	11	12
Two or more races, non-Hispanic	37	394	427
Race and/or ethnicity unknown	76	247	321
TOTAL	961	6,461	7,201

Persistence

B3 Number of degrees awarded by your institution from <u>July 1, 2021, to June 30, 2022</u>.

CDS-B

Certificate/diploma	
Associate degrees	
Bachelor's degrees	1922
Postbachelor's certificates	
Master's degrees	1438
Post-Master's certificates	
Doctoral degrees –	58
Doctoral degrees – professional	
practice	
Doctoral degrees – other	

B4-B21: Graduation Rates

The items in this section correspond to data elements collected by the IPEDS Web-based Data Collection System's Graduation F (GRS).

• For complete instructions and definitions of data elements, see the IPEDS GRS Forms and Instructions for the 2022-2023 Survey. <u>https://nces.ed.gov/ipeds/use-the-data/survey-components/9/graduation-rates</u>

In the following section for bachelor's or equivalent programs, please disaggregate the Fall 2015 and Fall 2016 cohorts (1

- Students who received a Federal Pell Grant*
- Recipients of a subsidized Stafford Loan who did not receive a Pell Grant
- Students who did not receive either a Pell Grant or a subsidized Stafford Loan
- Total (all students, regardless of Pell Grant or subsidized loan status)

*Students who received both a Federal Pell Grant and a subsidized Stafford Loan should be reported in the "Recipients of a Fede

For each graduation rate grid below, the numbers in the first three columns for Questions A-G should sum to the cohort total in th

For Bachelor's or Equivalent Programs

Please provide data for the **Fall 2016** cohort if available. If Fall 2016 cohort data are not available, provide data for the **Fall 2015** cohort.

		Recipients of a Federal Pell Grant	Recipients of a Subsidized Stafford Loan who did not receive a Pell Grant	Students who did not receive either a Pell Grant or a subsidized Stafford Loan	Total (sum of 3 columns to the left)	
Α	Initial 2016 cohort of first-time, full- time, bachelor's (or equivalent) degree-seeking undergraduate students	479	75	318	554	
В	Of the initial 2016 cohort, how many did not persist and did not graduate for the following reasons: • Deceased • Permanently Disabled • Armed Forces • Foreign Aid Service of the Federal Government • Official church missions • Report Total Allowable Exclusions				0	
С	Final 2016 cohort, after adjusting for allowable exclusions	479	75	318	554	
D	Of the initial 2015 cohort, how many completed the program in four years or less (by Aug. 31, 2020)	108	21	107	129	
E	Of the initial 2016 cohort, how many completed the program in more than four years but in five years or less (after Aug. 31, 2020 and by Aug. 31, 2021)	68	12	47	80	

Fall 2016 Cohort

	Of the initial 2016 cohort, how many completed the program in more than five years but in six years or less (after Aug. 31, 2021 and by Aug. 31, 2022)	28	0	3	28
G	Total graduating within six years (sum of lines D, E, and F)	204	33	157	237
н	Six-year graduation rate for 2016 cohort (G divided by C)	0.425887265	0.44	0.493710692	0.427797834

		Recipients of a Federal Pell Grant	Recipients of a Subsidized Stafford Loan who did not receive a Pell Grant	Students who did not receive either a Pell Grant or a subsidized Stafford Loan	Total (sum of 3 columns to the left)
A	Initial 2015 cohort of first-time, full- time, bachelor's (or equivalent) degree-seeking undergraduate students				0
В	Of the initial 2015 cohort, how many did not persist and did not graduate for the following reasons: • Deceased • Permanently Disabled • Armed Forces • Foreign Aid Service of the Federal Government • Official church missions • Report Total Allowable Exclusions				0
С	Final 2015 cohort, after adjusting for allowable exclusions				0
D	Of the initial 2015 cohort, how many completed the program in four years or less (by Aug. 31, 2019)				0
E	Of the initial 2015 cohort, how many completed the program in more than four years but in five years or less (after Aug. 31, 2019 and by Aug. 31, 2020)				0
F	Of the initial 2015 cohort, how many completed the program in more than five years but in six years or less (after Aug. 31, 2020 and by Aug. 31, 2021)				0
G	Total graduating within six years (sum of lines D, E, and F)				0
н	Six-year graduation rate for 2015 cohort (G divided by C)	#DIV/0!	#DIV/0!	#DIV/0!	#DIV/0!

Fall 2015 Cohort

For Two-Year Institutions

Please provide data for the **2019** cohort if available. If **2019** cohort data are not available, provide data for the **2018** cohort.

		2019 Cohort	2018 Cohort
B12	Initial cohort, total of first-time, full-time degree/certificate-seeking students:		

B13	Of the initial cohort, how many did not persist and did not graduate for the following reasons: • Death • Permanently Disability • Service in the armed forces, • Foreign aid service of the federal government • Official church missions • Report total allowable exclusions		
B14	Final cohort, after adjusting for allowable exclusions:	0	0
B15	Completers of programs of less than two years duration (total):		
B16	Completers of programs of less than two years within 150 percent of normal time:		
B17	Completers of programs of at least two but less than four years (total):		
B18	Completers of programs of at least two but less than four-years within 150 percent of normal time:		
B19	Total transfers-out (within three years) to other institutions:		
B20	Total transfers to two-year institutions:		
B21	Total transfers to four-year institutions:		

B22. Retention Rates

Report for the cohort of all full-time, first-time bachelor's (or equivalent) degree-seeking undergraduate students who entered in F preceding summer term).

• The initial cohort may be adjusted for students who departed for the following reasons:

* Death

- * Permanent Disability
- * Service in the armed forces
- * Foreign aid service of the federal government
- * Official church missions
- * No other adjustments to the initial cohort should be made.
- **B22** For the cohort of all full-time bachelor's (or equivalent) degree-seeking undergraduate students who entered your institution as first-year students in Fall 2021 (or the preceding summer term), what percentage was enrolled at your institution as of the date your institution calculates its official enrollment in Fall 2022.

60.16%

<u>19, 2022.</u>

Another Ge	nder
	0
	0
	0
	0
	0
	0
	0
	0
	0
	0
	0

as of October 19,

Rate Survey

formerly CDS B4-B11) into four groups:

ral Pell Grant" column.

e fourth column (formerly CDS B4-B11).

all 2021 (or the

C. FIRST-TIME, FIRST-YEAR ADMISSION

C1-C2: Applications

- C1 First-time, first-year students: Provide the number of degree-seeking, first-time, first-year students who applied, were admitted, and enrolled (full- or part-time) in Fall 2022.
 - Include early decision, early action, and students who began studies during summer in this cohort.
 - Applicants should include only those students who fulfilled the requirements for consideration for admission (i.e., who completed actionable applications) and who have been notified of one of the following actions: admission, non-admission, placement on waiting list, or application withdrawn (by applicant or institution).

• Since the total may include students who did not provide gender data, the detail need not sum to the total.

If your institution collects and reports non-binary gender data, please use the "Another Gender" category. •

Note that recent high school graduates and other students without prior postsecondary experience will still be considered "first-time students" for fall enrollment reporting purposes even if they enrolled in the summer prior to fall enrollment.

4567
6911
1795
3065
425
63
626
59

C2 First-time, first-year wait-listed students

Students who met admission requirements but whose final admission was contingent on space availability

	Yes	No
Do you have a policy of placing students on a waiting list?		Х

If yes, please answer the questions below for Fall 2022 admissions:

WAITING LIST	TOTAL
Number of qualified applicants offered a place on waiting list:	
Number accepting a place on the waiting list:	
Number of wait-listed students admitted:	

Is your waiting list ranked?

Is your waiting list ranked?	Yes	No
If yes, do you release that information to students?		
Do you release that information to school counselors?		

C3-C5: Admission Requirements

C3 High school completion requirement

Check the appropriate box to identify your high school completion requirement for degree-seeking entering students:

High school diploma is required and GED is accepted Х

High school diploma is required and GED is not accepted

High school diploma or equivalent is not required

C4 Does your institution require or recommend a general college-preparatory program for degreeseeking students?

Х	Require	
	Recommend	

Neither require nor recommend

C5 Distribution of high school units required and/or recommended. Specify the distribution of academic high school course units required and/or recommended of all or most degree-seeking students using Carnegie units (one unit equals one year of study or its equivalent). If you use a different system for calculating units, please convert.

	Required	Recommended
Total academic units	16	

English	4	
Mathematics	3	
Science	3	
Of these, units that must be		
Foreign language	2	
Social studies	3	
History		
Academic electives		
Computer Science		
Visual/Performing Arts	1	
Other (specify)		

C6-C7: Basis for Selection

C6 Do you have an open admission policy, under which virtually all secondary school graduates or students with GED equivalency diplomas are admitted without regard to academic record, test scores, or other qualifications? If so, check which applies:

Open admission policy as described above for all students

Open admission policy as described above for most students, but-selective admission for out-of-state students selective admission to some programs other (explain):

C7 Relative importance of each of the following academic and nonacademic factors in your first-time, first-year, degree-seeking general (not including programs with specific criteria) admissions decisions.

	Very Important	Important	Considered	Not Considered
Academic				
Rigor of secondary school record	Х			
Class rank	Х			
Academic GPA	Х			
Standardized test scores	Х			
Application Essay				Х
Recommendation(s)				Х
Nonacademic				
Interview				Х
Extracurricular activities				Х
Talent/ability				Х
Character/personal qualities				Х
First generation				Х
Alumni/ae relation				Х
Geographical residence				Х
State residency				Х
Religious affiliation/commitment				Х
Racial/ethnic status				Х
Volunteer work				Х
Work experience				Х
Level of applicant's interest				Х

Please provide additional information if the importance of any specific academic or nonacademic factors differ by academic prc

C8: SAT and ACT Policies

Entrance exams

Does your institution make use of SAT, ACT, or SAT Subject Test scores in **admission** decisions for first-time, first-year, degree-seeking applicants?

Yes	No
х	

C8A If yes, place check marks in the appropriate boxes below to reflect your institution's policies for use in admission for **Fall 2023.**

	ADMISSION				
	Require Recommend Require for Some Consider if Submitted Consider if Consider if Consider if				Not Considered
SAT or ACT		Х			
ACT Only					
SAT Only					

C8B Has been removed from the CDS.

C8C Has been removed from the CDS.

C8D In addition, does your institution use applicants' test scores for academic advising?

	Yes	
	No	
C8E		es must be received for fall-term admission 1-Aug-22 scores must be received for fall-term admission 1-Aug-22
C8F	If necessary, use this space to clarify y policies (e.g., if tests are recommended students, or if tests are not required of due to differences by academic program academic background, or if other exam-	d for some some students m, student hinations may
C8G	Please indicate which tests your institution u	uses for placement (e.g., state tests):
х]SAT	
х	ACT	
	SAT Subject Tests	
	AP	
	CLEP	
	Institutional Exam	
	State Exam (specify): TS	SI-A

C9-C12: First-time, first-year Profile

Provide information for ALL enrolled, degree-seeking, full-time and part-time, first-time, first-year students enrolled in Fall 2022, including students who began studies during summer, international students/nonresidents, and students admitted under special arrangements.

- C9 Percent and number of first-time, first-year students enrolled in Fall 2022 who submitted national standardized (SAT/ACT) test scores.
 - Include information for ALL enrolled, degree-seeking, first-time, first-year students who submitted • test scores.
 - Do not include partial test scores (e.g., mathematics scores but not critical reading for a category of ٠ students) or combine other standardized test results (such as TOEFL) in this item.
 - Do not convert SAT scores to ACT scores and vice versa.
 - If a student submitted multiple sets of scores for a single test, report this information according to how ٠ you use the data. For example:
 - If you consider the highest scores from either submission, use the highest combination of scores • (e.g., verbal from one submission, math from the other).
 - If you average the scores, use the average to report the scores.

	Percent	Number
Submitting SAT Scores	34%	358
Submitting ACT Scores	16%	174

For each assessment listed below, report the score that represents the 25th percentile (the score that 25 percent of the first-time, first-year population scored at or below) and the 75th percentile score (the score that 25 percent

scored at or above).

Assessment	25th Percentile	50th Percentile	75th Percentile
SAT Composite	920	1050	1150
SAT Evidence-Based Reading and	473	530	590
SAT Math	440	520	560
ACT Composite	16	20	23
ACT Math	16	19	23
ACT English	15	19	23
ACT Writing	5	6	7
ACT Science	17	20	24
ACT Reading	16	21	27

-

Percent of first-time, first-year students with scores in each range:

Score Range	SAT Evidence-	SAT Math
700-800	2.69%	3.59%
600-699	15.02%	11.43%
500-599	45.96%	45.29%
400-499	32.29%	30.49%
300-399	3.81%	8.74%
200-299	0.23%	0.46%
Totals should = 100%	100.00%	100.00%

Score Range	SAT Composite
1400-1600	1.68
1200-1399	15.13
1000-1199	48.46
800-999	25.49
600-799	8.96
400-599	0.28
Totals should = 100%	100.00%

Score Range	ACT Composite	ACT English	ACT Math	ACT Reading	ACT Science
30-36	4.60%	6.32%	1.15%		
24-29	17.82%	17.24%	19.54%		
18-23	43.10%	36.21%	36.21%		
12-17	32.76%	29.89%	43.10%		
6-11	1.72%	10.34%	0.00%		
Below 6	0.00%	0.00%	0.00%		
Totals should = 100%	100.00%	100.00%	100.00%	0.00%	0.00%

C10 Percent of all degree-seeking, first-time, first-year students who had high school class rank within each of the following ranges (report information for those students from whom you collected high school rank information)

Assessment	Percent	
Percent in top tenth of high school graduating class	15%	
Percent in top quarter of high school graduating class	37%	
Percent in top half of high school graduating class		Top half +
Percent in bottom half of high school graduating class	27%	bottom half = 100%
Percent in bottom quarter of high school graduating class	6%	
Percent of total first-time, first-year students who submitted high school		
class rank:	80.02%	

C11 Percentage of all enrolled, degree-seeking, first-time, first-year students who had high school gradepoint averages within each of the following ranges (using 4.0 scale). Report information only for those students from whom you collected high school GPA.

Score Range	Percent
Percent who had GPA of 4.0	6.26%
Percent who had GPA between 3.75 and 3.99	15.01%
Percent who had GPA between 3.50 and 3.74	16.78%
Percent who had GPA between 3.25 and 3.49	20.92%
Percent who had GPA between 3.00 and 3.24	17.85%
Percent who had GPA between 2.50 and 2.99	18.44%
Percent who had GPA between 2.0 and 2.49	3.66%
Percent who had GPA between 1.0 and 1.99	1.06%
Percent who had GPA below 1.0	0.00%
Totals should = 100%	100.00%

Average high school GPA of all degree-seeking, first-time, first-year students who submitted GPA: 3.32% Percent of total first-time, first-year students who submitted high school GPA: 79,74% C13-C20: Admission Policies Application Fee Ty our institution have an application fee for the Fall 2022 admission cycle please at the waived for application fee? Yes No Can it be waived for application fee and an on-line application option, please indicate policy for stoke any of the application fee and an on-line application option, please indicate policy for stoke any on-line: Same fee Yes No Reduced Yes No Can on-line application fee be waived for application closing date? Yes No Does your institution have an application closing date? Yes No Application closing date Yes No Does your institution have an application closing date? Yes No Application closing date Yes No Application closing date (fall) Ai15 Ai15 Priority Date 1Oct Yes No On a rolling basis beginning (date): 1Oct Yes No				
GPA: 19,14% C13-C20: Admission Policies Application Fee If your institution have an application fee for the Fall 2022 admission cycle please as Does your institution have an application fee? Yes Amount of application fee: Can it be waived for applicants with financial need? Yes No Can it be waived for application fee and an on-line application option, please indicate policy for application received for application fee be waived for application option, please indicate policy for application closing date Same fee Yes Free No Can on-line application fee be waived for application closing date Yes Does your institution have an application closing date Yes Does your institution have an application closing date? Yes Application closing date (fall) 8/15 Priority Date 6/1 Are first-time, first-year students accepted for terms other than the fall? Notification to applicants of admission decision sent (fill in one only) On a rolling basis beginning (date): 1-Oct By (date): Must reply by May 1st or within Wo set date X Must reply by May 1st or within Weeks if notified		st-time, first-year	3.32%	
Application Fee If your institution have an application fee for the Fall 2022 admission cycle please so Does your institution have an application fee? Amount of application fee: Can it be waived for application fee: Yes Can it be waived for application fee: Yes No Can it be waived for application fee and an on-line application option, please indicate policy for so who apply on-line: Same fee Free Reduced Yes No Can on-line application fee be waived for application closing date Does your institution have an application closing date? Does your institution have an application closing date? Application closing date (fall) 0/15 Application closing date (fall) 0/15 Pronty Date 6/1 Are first-time, first-year students accepted for terms other than the fall? Not fictation to applicants of admission decision sent (fill in one only) On a rolling basis beginning (date): 1-Oct By (date): 1 Not reply by (date): weeks if notified thereafter Other: Eedune for housing deposit: Deadline for housing deposit:	•	ubmitted high school	79.74%	
If your institution has waived its application fee for the Fall 2022 admission cycle please so Does your institution have an application fee? Yes No Amount of application fee: Yes Yes No Can it be waived for applicants with financial need? Yes If you have an application fee and an on-line application option, please indicate policy for swho apply on-line: Same fee Free Reduced Yes No Application closing date Does your institution have an application closing Ater Application closing date (fail) Obes your institution have an application closing Application closing date (fail) Ater first-time, first-year students accepted for terms other than the fail? Notification to applicants of admission decision sent (fill in one only) On a rolling basis beginning (date): 1-Oct By (date): No No ed date X West find threeafter Yes, in full Other: X Deadline	C13-C20: Admission Policies			
Does your institution have an application fee? x Amount of application fee:	Application Fee If your institution has waived its application fee	for the Fall 2022 adm	nission cycle plea	ise sel
Yes No Can it be waived for application fee and an on-line application option, please indicate policy for a who apply on-line: Same fee Free Reduced Yes No Can on-line application fee be waived for applicants with financial need? Yes No Application closing date Yes No Does your institution have an application closing date? Yes No Application closing date (fall) 0/15 No Application closing date (fall) 0/15 Yes Priority Date 6/1 Yes Are first-time, first-year students accepted for terms other than the fall? Yes Notification to applicants of admission decision sent (fill in one only) On a rolling basis beginning (date): 1-Oct By (date): Oct Wesk if notified thereafter Oct Other: x weeks if notified thereafter Wust reply by (date): x weeks if notified thereafter Other: Calline for housing deposit (MMDD): Anount of housing deposit (MMDD): Anount of housing deposit (MMDD): No Yes, in full Yes, in full Yes, in full Yes, in full Yes, in	Does your institution have an application fee?	Yes		
Can it be waived for application with financial need?	Amount of application fee:	·		
If you have an application fee and an on-line application option, please indicate policy for who apply on-line: Same fee Free Reduced Yes Application closing date Yes Does your institution have an application closing date? X Application closing date Yes Application closing date (fall) 8/15 Priority Date 6/1 Are first-time, first-year students accepted for terms other than the fall? Yes Notification to applicants of admission decision sent (fill in one only) On a rolling basis beginning (date): 1-Oct By (date):	Can it be waived for applicants with financial need?	· · · · · · · · · · · · · · · · · · ·	No	
Same fee Free Reduced Can on-line application fee be waived for applicants with financial need? Application closing date Does your institution have an application closing date? Application closing date (fall) Application closing date (fall) Application closing date (fall) Application closing date (fall) Bate Application closing date (fall) Bate Are first-time, first-year students accepted for terms other than the fall? Notification to applicants of admission decision sent (fill in one only) On a rolling basis beginning (date): 1-Oct By (date): Other: Wast reply by (date): No set date Must reply by May 1st or within Wast reply by May 1st or within Deadline for housing deposit: Refundable if student does not enroll? Yes, in full Yes, in full Yes, in part No Deferred admission	If you have an application fee and an on-line app		se indicate policy	/ for
Reduced Yes No Can on-line application fee be waived for applicants with financial need?	_			
Can on-line application fee be waived for applicants with financial need?				
Application closing date Yes No Does your institution have an application closing date? x x Application closing date (fall) 8/15 x Application closing date (fall) 8/15 x Priority Date 6/1 x Are first-time, first-year students accepted for terms other than the fall? Yes Notification to applicants of admission decision sent (fill in one only) on a rolling basis beginning (date): 1-Oct By (date): Other: 1-Oct Yes Not set date x weeks if notified thereafter Other: weeks if notified thereafter Deadline for housing deposit (MMDD): Amount of housing deposit: x weeks if notified thereafter Ves, in full Yes, in full Yes, in part Yes, in part No Deferred admission		Yes	No	
Yes No Does your institution have an application closing x Application closing date (fall) 8/15 Priority Date 6/1 Are first-time, first-year students accepted for terms other than the fall? Yes Notification to applicants of admission decision sent (fill in one only) On a rolling basis beginning (date): 1-Oct By (date): 0ther: 1-Oct Weeks if notified thereafter Other: x weeks if notified thereafter Other: x Reply policy for admitted applicants (fill in one only) Must reply by (date): x weeks if notified thereafter Other: Refunction to applicants on enroll? Yes, in full Yes, in full Yes, in part No Deferred admission Deferred admission Deferred admission				
Image: Constraint of the second se	Does your institution have an application closing		No	
Application closing date (fall) 8/15 Priority Date 6/1 Are first-time, first-year students accepted for terms other than the fall? Yes Notification to applicants of admission decision sent (fill in one only) On a rolling basis beginning (date): 1-Oct By (date): 0ther: 1-Oct By (date): Other:				
Yes Are first-time, first-year students accepted for terms other than the fall? Notification to applicants of admission decision sent (fill in one only) On a rolling basis beginning (date): By (date): Other: Reply policy for admitted applicants (fill in one only) Must reply by (date): No set date Must reply by May 1st or within Other: Deadline for housing deposit (MMDD): Amount of housing deposit: Refundable if student does not enroll? Yes, in full Yes, in part No Deferred admission	Application closing date (fall) 8/15			
Are first-time, first-year students accepted for terms other than the fall? Notification to applicants of admission decision sent (fill in one only) On a rolling basis beginning (date): 1-Oct By (date): 0ther: Other:	Priority Date 6/1			
fall? Notification to applicants of admission decision sent (fill in one only) On a rolling basis beginning (date): By (date): Other: Reply policy for admitted applicants (fill in one only) Must reply by (date): No set date Must reply by May 1st or within Other: Deadline for housing deposit (MMDD): Amount of housing deposit: Refundable if student does not enroll? Yes, in full Yes, in part No Deferred admission			Yes	
On a rolling basis beginning (date): 1-Oct By (date): Other:		erms other than the		
By (date):	Notification to applicants of admission decision	sent (fill in one only)		
Other:				
Must reply by (date): x No set date x Must reply by May 1st or within weeks if notified thereafter Other: Deadline for housing deposit (MMDD): Amount of housing deposit: Refundable if student does not enroll? Yes, in full Yes, in part No Deferred admission		_		
No set date x Must reply by May 1st or within weeks if notified thereafter Other: Deadline for housing deposit (MMDD): Amount of housing deposit: methods Refundable if student does not enroll? Yes, in full Yes, in part No Deferred admission	Reply policy for admitted applicants (fill in one or	nly)		
Must reply by May 1st or within weeks if notified thereafter Other: weeks if notified thereafter Deadline for housing deposit (MMDD): mount of housing deposit: Amount of housing deposit: mount of housing deposit: Refundable if student does not enroll? Yes, in full Yes, in part No Deferred admission No				
Deadline for housing deposit (MMDD): Amount of housing deposit: Refundable if student does not enroll? Yes, in full Yes, in part No Deferred admission	Must reply by May 1st or within	weeks if notified th	ereafter	
Refundable if student does not enroll? Yes, in full Yes, in part No Deferred admission	Deadline for housing deposit (MMDD):			
Yes, in full Yes, in part No Deferred admission				
Yes, in part No Deferred admission	_			
Deferred admission	Yes, in part			
	Deterred admission		Yes	

Does your institution allow students to postpone enrollment after admission? If yes, maximum period of postponement:

X	

C19 Early admission of high school students

Does your institution allow high school students to enroll as full-time, first-time, first-year students one year or more before high school graduation?

Yes	No
	х

C20 Common Application: Question removed from CDS. (Initiated during 2006-2007 cycle)

C21-C22: Early Decision and Early Action Plans

C21 Early Decision

Does your institution offer an early decision plan (an admission plan that permits students to apply and be notified of an admission decision well in advance of the regular notification date and that asks students to commit to attending if accepted) for first-time, first-year applicants for fall enrollment?

If "yes," please complete the following:


First or only early decision plan closing date First or only early decision plan notification date Other early decision plan closing date

Other early decision plan notification date

For the Fall 2022 entering class:

Number of early decision applications received by your institution Number of applicants admitted under early decision plan Please provide significant details about your early decision plan:

Yes No x



C22 Early action

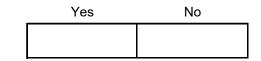
Do you have a nonbinding early action plan whereby students are notified of an admission decision well in advance of the regular notification date but do not have to commit to attending your college?

notification date but do not have to commit to attend
If "yes," please complete the following:
Early action closing date

Early action closing date Early action notification date

Is your early action plan a "restrictive" plan under which you limit students from applying to other early plans?

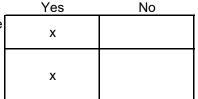
Yes	No
	x



D. TRANSFER ADMISSION

D1-D2: Fall Applicants

D1 Does your institution enroll transfer students? (If no, please skip to Section E) If yes, may transfer students earn advanced standing credit by transferring credits earned from course work completed at other colleges/universities?



D2 Provide the number of students who applied, were admitted, and enrolled as degree-seeking transfer students in <u>Fall 2022.</u>

If your institution collects and reports non-binary gender data, please use the "Another Gender" category.


	Applicants	Admitted	Enrolled
Men	1,073	600	417
Women	1,959	1,102	743
Another Gender	0	0	
Total	3,032	1,702	1,160

D3-D11: Application for Admission

D3 Indicate terms for which transfers may enroll:

	_
Х	Fall
Х	Winter
Х	Spring
Х	Summer

D4 Must a transfer applicant have a minimum number of credits completed or else must apply as an entering firstyear student? If yes, what is the minimum number of credits and the unit of measure?



D5 Indicate all items required of transfer students to apply for admission:

	Required of All	Recommended of All	Recommended of Some	Required of Some	Not Required
High school transcript					Х
College transcript(s)	Х				
Essay or personal					Х
Interview					Х
Standardized test scores					Х
Statement of good					V
standing from prior					Х

- **D6** If a minimum high school grade point average is required of transfer applicants, specify (on a 4.0 scale):
- **D7** If a minimum college grade point average is required of transfer applicants, specify (on a 4.0 scale): 2.0
- **D8** List any other application requirements specific to transfer applicants:
- **D9** List application priority, closing, notification, and candidate reply dates for transfer students. If applications are reviewed on a continuous or rolling basis, place a check mark in the "Rolling admission" column.

D9		Priority Date	Closing Date	Notification Date	Reply Date	Admission
D9	Fall					Х
D9	Winter					Х
D9	Spring					Х
D9	Summer					Х

D10 Does an open admission policy, if reported, apply to transfer students?



D11 Describe additional requirements for transfer admission, if applicable:

D12	D12-D17: Transfer Credit Policies Report the lowest grade earned for any course that may be transferred for credit: D			
D13	Maximum number of credits or courses that may be transferred from a two-year institution:	Number 66	Unit Type Credit Hours	
D14	Maximum number of credits or courses that may be transferred from a four-year institution:	Number 90	Unit Type Credit Hours	
D15	Minimum number of credits that transfers must complete at your institution to earn an associate degree:	N/A		
D16	Minimum number of credits that transfers must complete at your institution to earn a bachelor's degree:	30.00		
D17	Describe other transfer credit policies:			

D18-D22: Military Service Transfer Credit Policies

D18 Does your institution accept the following military/veteran transfer credits:

		Yes	No
	American Council on Education (ACE)	Х	
	College Level Examination Program (CLEP)	Х	
	DANTES Subject Standardized Tests (DSST)	Х	
		Number	Unit Type
D19	Maximum number of credits or courses that may be transferred based on military education evaluated by the American Council on Education (ACE):	No Maximum	SCH
		Number	Unit Type
D20	Maximum number of credits or courses that may be transferred based on Department of Defense supported prior learning assessments (College Level Examination Program (CLEP) or DANTES Subject Standardized Tests (DSST)):	No Maximum	SCH
		Yes	No
D21	Are the military/veteran credit transfer policies published on your website?	х	
	If yes, please provide the URL where the policy can be loca <u>http://catalog.tamuc.edu/undergrad/administra</u>		<u>5/</u>

D22 Describe other military/veteran transfer credit policies unique to your institution:

E. ACADEMIC OFFERINGS AND POLICIES

E1 Special study options: Identify those programs available at your institution. Refer to the glossary for definitions.

Х	Accelerated program
х	Comprehensive transition and postsecondary program for students with intellectual disabilities
Х	Cross-registration
Х	Distance learning
Х	Double major
х	Dual enrollment
	English as a Second Language (ESL)
	Exchange student program (domestic)
	External degree program
х	Honors Program
х	Independent study
	Internships
х	Liberal arts/career combination
х	Student-designed major
Х	Study abroad
х	Teacher certification program
	Undergraduate Research
	Weekend college
	Other (specify):

E2

Has been removed from the CDS.


E3	
x	Areas in which all or most students are required to complete some course
	work prior to graduation: Arts/fine arts
Х	Computer literacy
	English (including composition)
Х	Foreign languages
Х	History
Х	Physical Education
	Humanities
Х	Intensive writing
Х	Mathematics
	Philosophy
	Sciences (biological or physical)
	Social science
	Other (describe):
	-

F. STUDENT LIFE

F1 Percentages of first-time, first-year degree-seeking students and degree-seeking undergraduates enrolled in Fall 2022 who fit the following categories:

	First-time, first- year students	Undergraduate s	
Percent who are from out of state (exclude international/nonresidents from the numerator and denominator)	4.14%	3.88%	
Percent of men who join fraternities	4.27%	0.97%	
Percent of women who join sororities	6.81%	1.40%	
Percent who live in college-owned, -operated, or - affiliated housing	89.19%	29.37%	
Percent who live off campus or commute	10.81%	70.63%	
Percent of students age 25 and older	1.78%	26.07%	
Average age of full-time students	18.42%	22.10%	
Average age of all students (full- and part-time)	18.73%	24.48%	

F2 Activities offered. Identify those programs available at your institution.



F3 ROTC (program offered in cooperation with Reserve Officers' Training Corps)

	Marine Option (for Naval ROTC)	On Campus	At Cooperating Institution	Name of Cooperating Institution
Army ROTC is offered:				
Naval ROTC is offered:				
Air Force ROTC is offered:			Х	University of North Texas

F4 Housing: Check all types of college-owned, -operated, or -affiliated housing available for undergraduates at your institution.

X Coed dorms
 Men's dorms
 X Women's dorms
 X Apartments for married students
 X Apartments for single students
 X Special housing for disabled students
 X Special housing for international students
 X Special housing for international students
 X Fraternity/sorority housing
 Cooperative housing
 X Theme housing
 Wellness housing
 Living Learning Communities
 Other housing options (specify):

G. ANNUAL EXPENSES

G0 Please provide the URL of your institution's net price calculator:

Provide 2023-2024 academic year costs of attendance for the following categories that are applicable to your institution.

Check here if your institution's 2023-2024 academic year costs of attendance are not available at this time and provide an approximate date (i.e., month/day) when your institution's final 2023-2024 academic year costs of attendance will be available:

G1 Undergraduate full-time tuition, required fees, room and board

List the typical tuition, required fees, and room and board for a full-time undergraduate student for the **FULL 2023-2024** academic year. (30 semester hours or 45 quarter hours for institutions that derive annual tuition by multiplying credit hour cost by number of credits).

- A full academic year refers to the period of time generally extending from September to June; usually
 equated to two semesters, two trimesters, three quarters, or the period covered by a four-one-four plan.
- Room and board is defined as double occupancy and 19 meals per week or the maximum meal plan.
- **Required fees** include only charges that all full-time students must pay that are **not** included in tuition (e.g., registration, health, or activity fees.)
- Do not include optional fees (e.g., parking, laboratory use).

	First-Year	Undergraduates
PRIVATE INSTITUTIONS		
Tuition:		
PUBLIC INSTITUTIONS		
Tuition: In-district	\$4,790	\$4,790
Tuition: In-state (out-of-district):	\$4,790	\$4,790
Tuition: Out-of-state:	\$17,060	\$17,060
Tuition: Non-resident	\$17,030	\$17,030
FOR ALL INSTITUTIONS		
Required Fees	\$5,236	\$5,236
Room and Board (on-campus):	\$9,584	\$9,584
Room Only (on-campus):	\$5,918	\$5,918
Board Only (on-campus meal plan):	\$3,666	\$3,666

Comprehensive tuition and room and board fee (if your college cannot provide separate tuition and room and board fees):

Other:

G

		Minimum	Maximum
G2	Number of credits per term a student can take for the stated full-time tuition.		
		Yes	No
G3	Do tuition and fees vary by year of study (e.g., sophomore, junior, senior)?		х
G4	Do tuition and fees vary by undergraduate instructional program?		х
	If yes, what percentage of full-time undergraduates pay more than the tuition and fees reported in G1?		

G5 Provide the estimated expenses for a typical full-time undergraduate student:

	Residents	Commuters	Commuters
Books and supplies:	\$1,556	\$1,556	\$1,556
Room only:			
Board only:		\$4,800	\$16,158
Room and board total*			
Transportation:			\$2,264
Other expenses:	\$1,796	\$1,796	\$1,796
* If you and any any of any state			during a feller and a

* If your college cannot provide separate room and board figures for commuters not living at home

G6 Undergraduate per-credit-hour charges (tuition only):

PRIVATE INSTI	TUTIONS:	
PUBLIC INSTIT	UTIONS:	
In-district:		\$160.00

In-state (out-of-district):	\$160.00
Out-of-state:	\$568.00
NONRESIDENTS:	\$568.00

H. FINANCIAL AID

Please refer to the following financial aid definitions when completing Section H.

Awarded aid: The dollar amounts offered to financial aid applicants.

Financial aid applicant: Any applicant who submits any one of the institutionally required financial aid applications/forms, such as the FAFSA.

Indebtedness: Aggregate dollar amount borrowed through any loan program (federal, state, subsidized, unsubsidized, private, etc.; excluding parent loans) while the student was enrolled at an institution. Student loans co-signed by a parent are assumed to be the responsibility of the student and **should** be included.

Institutional scholarships and grants: Endowed scholarships, annual gifts and tuition funded grants for which the institution determines the recipient.

Financial need: As determined by your institution using the federal methodology and/or your institution's own standards.

Need-based aid: College-funded or college-administered award from institutional, state, federal, or other sources for which a student must have financial need to qualify. This includes both institutional and non-institutional student aid (grants, jobs, and loans).

Need-based scholarship or grant aid: Scholarships and grants from institutional, state, federal, or other sources for which a student must have financial need to qualify.

Need-based self-help aid: Loans and jobs from institutional, state, federal, or other sources for which a student must demonstrate financial need to qualify.

Non-need-based scholarship or grant aid: Scholarships and grants, gifts, or merit-based aid from institutional, state, federal, or other sources (including unrestricted funds or gifts and endowment income) awarded solely on the basis of academic achievement, merit, or any other non-need-based reason. When reporting questions H1 and H2, non-need-based aid that is used to meet need should be counted as need-based aid.

Note: Suggested order of precedence for counting non-need money as need-based:

- 1. Non-need institutional grants
- 2. Non-need tuition waivers
- 3 Non need athletic awards
- 7. Non-need student loans

6. Non-need outside grants

- 3. Non-need athletic awards
- 8. Non-need parent loans
 9. Non-need work
- 4. Non-need federal grants5. Non-need state grants

Non-need-based self-help aid: Loans and jobs from institutional, state, or other sources for which a student need not demonstrate financial need to qualify.

Private student loans: A nonfederal loan made by a lender such as a bank, credit union or private lender used to pay for up to the annual cost of education, less any financial aid received.

External scholarships and grants: Scholarships and grants received from outside (private) sources that students bring with them (e.g., Kiwanis, National Merit scholarships). The institution may process paperwork to receive the dollars, but it has no role in determining the recipient or the dollar amount **Work study and employment:** Federal and state work study aid, and any employment packaged by your institution in financial aid awards.

DO NOT INCLUDE ANY AID RELATED TO THE CARES ACT OR UNIQUE THE COVID-19 PANDEMIC

Aid Awarded to Enrolled Undergraduates

H1 Enter total dollar amounts awarded to enrolled full-time and less than full-time degree-seeking undergraduates (using the same cohort reported in CDS Question B1, "total degree-seeking" undergraduates) in the following categories.

- If the data being reported are final figures for the 2021-2022 academic year (see the next item below), use the 2021-2022 academic year's CDS Question B1 cohort.
- Include aid awarded to international students (i.e., those not qualifying for federal aid).
- Aid that is non-need-based but that was used to meet need should be reported in the need-based aid column.

• For a suggested order of precedence in assigning categories of aid to cover need, see the entry for "non-

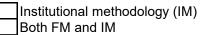
Do NOT include any aid related to the CARES Act or unique to the COVID-19 pandemic.

Indicate the academic year for which data are reported for **items H1**, **H2, H2A**, and **H6** below:



Which needs-analysis methodology does your institution use in awarding institutional aid? (Formerly H3)

X Federal methodology (FM)



	Need-based	Non-need-
Scholarships/Grants		
Federal	\$13,740,901	\$27,478
State all states, not only the state in which your institution is located		
	\$8,112,797	\$31,398
Institutional: Endowed scholarships, annual gifts and tuition funded		
grants, awarded by the college, excluding athletic aid and tuition		
waivers (which are reported below).	\$4,558,791	\$1,722,552
Scholarships/grants from external sources (e.g. Kiwanis, National		
Merit) not awarded by the college	\$815,633	\$287,452
Total Scholarships/Grants	\$27,228,122	\$2,068,880
Self-Help		
Student loans from all sources (excluding parent loans)	\$16,136,481	\$2,528,603
Federal Work-Study	\$200,682	
State and other (e.g., institutional) work-study/employment (Note:		
Excludes Federal Work-Study captured above.)	\$28,138	\$0
Total Self-Help	\$16,365,301	\$2,528,603
Parent Loans	\$2,583,828	\$1,016,001
Tuition Waivers		
Note: Reporting is optional. Report tuition waivers in this row if you		
choose to report them. Do not report tuition waivers elsewhere.	\$651,456	\$1,000,296
Athletic Awards	\$1,567,011	\$1,267,159

H2 Number of Enrolled Students Awarded Aid: List the number of degree-seeking full-time and less-thanfull-time undergraduates who applied for and were awarded financial aid from any source.

- Aid that is non-need-based but that was used to meet need should be counted as needbased aid.
- Numbers should reflect the cohort awarded the dollars reported in H1.
- In the chart below, students may be counted in more than one row, and full-time, first-time, first-year students should also be counted as full-time undergraduates.
- Do NOT include any aid related to the CARES Act or unique to the COVID-19 pandemic.

		Full-time First-time First-year	Full-time Undergrad (Incl. Fresh)	Less Than Full-time Undergrad
Α	Number of degree-seeking undergraduate students (CDS Item B1 if reporting on Fall 2022 cohort)	823	5358	2027
в	Number of students in line a who applied for need-based financial aid	764	4177	875
С	Number of students in line b who were determined to	652	3563	748
D	Number of students in line c who were awarded any	642	3378	598
Ε	Number of students in line d who were awarded any	637	3130	518
F	Number of students in line d who were awarded any	321	2014	378
G	Number of students in line d who were awarded any non-	0	0	0
Н	Number of students in line d whose need was fully met	235	796	125
I	On average, the percentage of need that was met of	63.0%	49.0%	27.0%
J	The average financial aid package of those in line d .	\$ 12,753	\$ 10,275	\$ 5,677
Κ	Average need-based scholarship and grant award of	\$ 12,503	\$ 9,549	\$ 4,129
L	Average need-based self-help award (<u>excluding PLUS</u> loans, unsubsidized loans, and private alternative loans) of those in line f	\$ 2,574	\$ 3,628	\$ 3,577
М	Average need-based loan (<u>excluding PLUS loans,</u>	\$ 2,467	\$ 3,527	\$ 3,506

- **H2A** Number of Enrolled Students Awarded Non-need-based Scholarships and Grants: List the number of degree-seeking full-time and less-than-full-time undergraduates who had no financial need and who were awarded institutional non-need-based scholarship or grant aid.
 - Numbers should reflect the cohort awarded the dollars reported in H1.
 - In the chart below, students may be counted in more than one row, and full-time, first-time, first-year students should also be

• Do NOT include any aid related to the CARES Act or unique to the COVID-19 pandemic.

	Full-time	Full-time	Less Than
	First-time	Undergrad	Full-time
	First-year	(Incl. Fresh.)	Undergrad

N	Number of students in line a who had no financial need and who were awarded institutional non-need-based scholarship or grant aid (exclude those who were awarded athletic awards and tuition benefits)	36	199	17
0	Average dollar amount of institutional non-need-based	\$ 2,462	\$ 2,862	\$ 1,530
Ρ	Number of students in line a who were awarded an	14	103	0
Q	Average dollar amount of institutional non-need-based	\$ 10,739	\$ 12,302	\$ 0

Note: These are the graduates and loan types to include and exclude in order to fill out CDS H4 and H5.

Include:

- 2022 undergraduate class: all students who started at your institution as first-time students and received a bachelor's degree between July 1, 2021 and June 30, 2022.
- Only loans made to students who borrowed while enrolled at your institution.
- Co-signed loans.

Exclude

- Students who transferred in.
- Money borrowed at other institutions.
- Parent loans
- Students who did not graduate or who graduated with another degree or certificate (but no bachelor's degree).
- Any aid related to the CARE Act or unique the COVID-19 pandemic.
- H4 Provide the number of students in the 2022 undergraduate class who started at your institution as first-time students and received a bachelor's degree between July 1, 2021 and June 30, 2022. Exclude students who transferred into your institution.

576

H5. Number and percent of students in class (defined in H4 above) borrowing from federal, non-federal, and any loan sources, and the average (or mean) amount borrowed.

- The "Average per-undergraduate-borrower cumulative principal borrowed," is designed to provide better information about student borrowing from federal and nonfederal (institutional, state, commercial) sources.
- The numbers, percentages, and averages for each row should be based only on the loan source specified for the particular row. For example, the federal loans average (row b) should only be the cumulative average of federal loans and the private loans average (row e) should only be the cumulative average of private loans.

Source/Type of Loan		Number in the class (defined in H4 above) who borrowed from the types of loans specified in the first column	Percent of the class (defined above) who borrowed from the types of loans specified in the first column (nearest 1%)	Average per- undergraduate- borrower cumulative principal borrowed from the types of loans specified in the first column (nearest \$1)
A	Any loan program: Federal Perkins, Federal Stafford Subsidized and Unsubsidized, institutional, state, private loans that your institution is aware of, etc. Include both Federal Direct Student Loans and Federal Family Education Loans.	358	62.00%	\$25,100
В	Federal loan programs: Federal Perkins, Federal Stafford Subsidized and Unsubsidized. Include both Federal Direct Student Loans and Federal Family Education Loans.	353	61.00%	\$24,125
С	Institutional loan programs.	0	0.00%	\$0
D	State loan programs.	4	1.00%	\$7,752

	E Pr	rivate student loans made by a bank or lender.	29	5.00%	\$15,125
	Aid •	to Undergraduate Degree-seeking Non Report numbers and dollar amounts for the		year checked in i	tem H1
H6		ate your institution's policy regarding institutional ing nonresidents:	scholarship and g	rant aid for underg	raduate degree-
X X	Institu	utional need-based scholarship or grant aid is ava utional non-need-based scholarship or grant aid i utional scholarship or grant aid is not available			
	provi	titutional financial aid is available for undergradua de the number of undergraduate degree-seeking -based or non-need-based aid:			51
		age dollar amount of institutional financial aid awa	arded to undergrad	duate degree-	\$9,323
		dollar amount of institutional financial aid awarde ing nonresidents:	ed to undergradua	te degree-	\$475,502
H7	Chec	k off all financial aid forms nonresident first-year	financial aid applic	cants must submit	:
		ution's own financial aid form /Financial Aid PROFILE			

Institution's own financial aid form
CSS/Financial Aid PROFILE
International Student's Financial Aid Application
International Student's Certification of Finances
Other (specify):

Process for First-Year Students

H8 Check off all financial aid forms domestic first-year financial aid applicants must submit:

Х	FAFSA
	Institution's own financial aid form
	CSS/Financial Aid PROFILE
	State aid form
	Noncustodial PROFILE
	Business/Farm Supplement
	Other (specify):

H9 Indicate filing dates for first-year students:

Priority date for filing required financial aid forms: 1/15/2022

Deadline for filing required financial aid forms:

X No deadline for filing required forms (applications processed on a rolling basis)

H10 Indicate notification dates for first-year students (answer a or b):

a) Students notified on or about (date):

b) Students notified on a rolling basis: X Yes No

If yes, starting date:

H11 Indicate reply dates:

Students must reply by (date):			
or within	weeks of notification.		

Types of Aid Available

Please check off all types of aid available to undergraduates at your institution:

H12 Loans

Х	Direct Subsidized Stafford Loans
Х	Direct Unsubsidized Stafford Loans
Х	Direct PLUS Loans
	Federal Perkins Loans
	Federal Nursing Loans
Х	State Loans
	College/university loans from institutional funds
	Other (specify):

H13 Need Based Scholarships and Grants

	Х	Federal Pell
	Х	SEOG
	Х	State scholarships/grants
	Х	Private scholarships
	Х	College/university scholarship or grant aid from institutional funds
		United Negro College Fund
		Federal Nursing Scholarship
L		Other (specify):

H14 Check off criteria used in awarding institutional aid. Check all that apply.

	Non-Need Based	Need-Based
Academics	Х	Х
Alumni affiliation	Х	
Art	Х	Х
Athletics	Х	
Job skills	X	
ROTC	Х	
Leadership	Х	Х
Minority status	Х	
Music/drama	Х	Х
Religious affiliation	X	
State/district residency	х	Х

H15 If your institution has recently implemented any major financial aid policy, program, or initiative to make your institution more affordable to incoming students such as replacing loans with grants, or waiving costs for families below a certain income level please provide details below:

Are these policies related to the COVID-19 pandemic?



I. INSTRUCTIONAL FACULTY AND CLASS SIZE

I-1. Please report the number of instructional faculty members in each category for Fall 2022. Include faculty who are on your institution's payroll on the census date your institution uses for IPEDS/AAUP.

The following definition of full-time instructional faculty is used by the American Association of University Professors (AAUP) in its annual Faculty Compensation Survey (the part time definitions are not used by AAUP). Instructional Faculty is defined as those members of the instructional-research staff whose major regular assignment is instruction, including those with released time for research. Use the chart below to determine inclusions and exclusions:

		Full-time	Part-time
A	Instructional faculty in preclinical and clinical medicine, faculty who are not paid (e.g., those who donate their services or are in the military), or research-only faculty, post-doctoral fellows, or pre-doctoral fellows	Exclude	Include only if they teach one or more non- clinical credit courses
В	Administrative officers with titles such as dean of students, librarian, registrar, coach, and the like, even though they may devote part of their time to classroom instruction and may have faculty status	Exclude	Include if they teach one or more non- clinical credit courses
С	Other administrators/staff who teach one or more non-clinical credit courses even though they do not have faculty status	Exclude	Include
D	Undergraduate or graduate students who assist in the instruction of courses, but have titles such as teaching assistant, teaching fellow, and the like	Exclude	Exclude
Е	Faculty on sabbatical or leave with pay	Include	Exclude
F	Faculty on leave without pay	Exclude	Exclude
G	Replacement faculty for faculty on sabbatical leave or leave with pay	Exclude	Include

Full-time instructional faculty: faculty employed on a full-time basis for instruction (including those with released time for research)

Part-time instructional faculty: Adjuncts and other instructors being paid solely for part-time classroom instruction. Also includes full-time faculty teaching less than two semesters, three quarters, two trimesters, or two four-month sessions. Employees who are not considered full-time instruction faculty but who teach one or more non-clinical credit courses may be counted as part-time faculty.

Minority faculty: includes faculty who designate themselves as Black, non-Hispanic; American Indian or Alaska Native; Asian, Native Hawaiian or other Pacific Islander, or Hispanic.

Doctorate: includes such degrees as Doctor of Philosophy, Doctor of Education, Doctor of Juridical Science, and Doctor of Public Health in any field such as arts, sciences, education, engineering, business, and public administration. Also includes terminal degrees formerly designated as "first professional," including dentistry (DDS or DMD), medicine (MD), optometry (OD), osteopathic medicine (DO), pharmacy (DPharm or BPharm), podiatric medicine (DPM), veterinary medicine (DVM), chiropractic (DC or DCM), or law (JD).

Terminal master's degree: a master's degree that is considered the highest degree in a field: example, M. Arch (in architecture) and MFA (master of fine arts in art or theater).

I-1.			Full-Time	Part-Time	Total
	Α	Total number of instructional faculty	365	407	772
	В	Total number who are members of minority groups	106	61	167
	С	Total number who are women	183	235	418
	D	Total number who are men	181	169	350
	Е	Total number who are nonresidents (international)	7	3	10
	F	Total number with doctorate, or other terminal degree	278	153	431
	G	Total number whose highest degree is a master's but not a terminal master's	80	231	311
	Н	Total number whose highest degree is a bachelor's	5	20	25
	Ι	Total number whose highest degree is unknown or other (Note: Items f , g , h , and i must sum up to item a .)	2	3	5
	J	Total number in stand-alone graduate/professional programs in which faculty teach virtually only graduate-level students	0	0	0

I-2. Student to Faculty Ratio

Report the Fall 2022 ratio of full-time equivalent students (full-time plus 1/3 part time) to full-time equivalent instructional faculty (full time plus 1/3 part time). In the ratio calculations, exclude both faculty and students in stand-alone graduate or professional programs such as medicine, law, veterinary, dentistry, social work, business, or public health in which faculty teach virtually only graduate level students.

• Do not count undergraduate or graduate student teaching assistants as faculty.

Fall 2022 Student to Faculty ratio	16	to 1	(based on	7163	students
		,	and	446	faculty).

I-3. Undergraduate Class Size

In the table below, please use the following definitions to report information about the size of classes and class sections offered in the Fall 2022 term.

• Please include classes that have been moved online in response to the COVID-19 pandemic.

Class Sections: A class section is an organized course offered for credit, identified by discipline and number, meeting at a stated time or times in a classroom or similar setting, and not a subsection such as a laboratory or discussion session. Undergraduate class sections are defined as any sections in which at least one degree-seeking undergraduate student is enrolled for credit. Exclude distance learning classes and noncredit classes and individual instruction such as dissertation or thesis research, music instruction, or one-to-one readings. Exclude students in independent study, co-operative programs, internships, foreign language taped tutor sessions, practicums, and all students in one-on-one classes. Each class section should be counted only once and should not be duplicated because of course catalog cross-listings.

Class Subsections: A class subsection includes any subsection of a course, such as laboratory, recitation, and discussion subsections that are supplementary in nature and are scheduled to meet separately from the lecture portion of the course. Undergraduate subsections are defined as any subsections of courses in which degree-seeking undergraduate students enrolled for credit. As above, exclude noncredit classes and individual instruction such as dissertation or thesis research, music instruction, or one-to-one readings. Each class subsection should be counted only once and should not be duplicated because of cross-listings.

Using the above definitions, please report for each of the following class-size intervals the number of *class sections* and *class subsections* offered in Fall 2022. For example, a lecture class with 800 students who met at another time in 40 separate labs with 20 students should be counted once in the "100+" column in the class section column and 40 times under the "20-29" column of the class subsections table.

Number of Class Sections with Undergraduates Enrolled

2-9 10-19 20-29 30-39 40-49 50-99 100+ Total CLASS 171 346 367 185 81 23 0 1173 SECTIONS 2-9 10-19 20-29 30-39 40-49 50-99 100+ Total **CLASS SUB-**39 31 2 2 95 5 2 176 SECTIONS

Undergraduate Class Size (provide numbers)

J. Disciplinary areas of DEGREES CONFERRED

J1 Degrees conferred between July 1, 2021 and June 30, 2022

For each of the following discipline areas, provide the percentage of diplomas/certificates, associate, and bachelor's degrees awarded. To determine the percentage, use majors, not headcount (e.g., students with one degree but a double major will be represented twice). Calculate the percentage from your institution's IPEDS Completions by using the sum of 1st and 2nd majors for each CIP code as the numerator and the sum of the Grand Total by 1st Majors and the Grand Total by 2nd major as the denominator. If you prefer, you can compute the percentages using 1st majors only.

Category	Diploma/Certificates	Associate	Bachelor's	CIP 2020 Categories to Include
Agriculture			4.64%	01
Natural resources and conservation			1.59%	03
Architecture			0.00%	04
Area, ethnic, and gender studies			0.00%	05
Communication/journalism			0.30%	09
Communication technologies			0.00%	10
Computer and information sciences			8.22%	11
Personal and culinary services			0.00%	12
Education			0.55%	13
Engineering			2.19%	14
Engineering technologies			0.20%	15
Foreign languages, literatures, and linguistics			0.50%	16
Family and consumer sciences			0.00%	19
Law/legal studies			0.55%	22
English			0.70%	23
Liberal arts/general studies			6.08%	24
Library science			0.00%	25
Biological/life sciences			1.79%	26
Mathematics and statistics			1.69%	27
Military science and military technologies			0.00%	28 & 29
Interdisciplinary studies			28.40%	30
Parks and recreation			4.53%	31
Philosophy and religious studies			0.00%	38
Theology and religious vocations			0.00%	39
Physical sciences			0.95%	40
Science technologies			0.00%	41
Psychology			3.19%	42
Homeland Security, law enforcement, firefighting,			7.17%	43
Public administration and social services			2.64%	44
Social sciences			2.04%	45
Construction trades			0.00%	46
Mechanic and repair technologies			0.00%	47
Precision production			0.00%	48
Transportation and materials moving			0.00%	49
Visual and performing arts			4.68%	50
Health professions and related programs			3.09%	51
Business/marketing			13.30%	52
History			1.00%	54
Other				
TOTAL (should = 100%)	0.00%	0.00%	100.00%	

Common Data Set Definitions

All definitions related to the financial aid section appear at the end of the Definitions document.

" Items preceded by an asterisk (*) represent definitions agreed to among publishers which do not appear on the CDS document but may be present on individual publishers' sur

" Additional guidance for some terms, particularly those common with the IPEDS survey, may be found here: https://surveys.nces.ed.gov/ipeds/public/glossary

*Academic advisement: Plan under which each student is assigned to a faculty member or a trained adviser, who, through regular meetings, helps the student plan and implement : Accelerated program: Completion of a college program of study in fewer than the usual number of years, most often by attending summer sessions and carrying extra courses dur Admitted student: Applicant who is offered admission to a degree-granting program at your institution.

*Adult student services: Admission assistance, support, orientation, and other services expressly for adults who have started college for the first time, or who are re-entering after American Indian or Alaska Native: A person having origins in any of the original peoples of North and South America (including Central America) and maintaining tribal affiliat Applicant (first-time, first year): An individual who has fulfilled the institution's requirements to be considered for admission (including payment or waiving of the application fe Application fee: That amount of money that an institution charges for processing a student's application for acceptance. This amount is *not* creditable toward tuition and required Asian: A person having origins in any of the original peoples of the Far East, Southeast Asia, or the Indian subcontinent, including, for example, Cambodia, China, India, Japan, Ko Associate degree: An award that normally requires at least two but less than four years of full-time equivalent college work.

Bachelor's degree: An award (baccalaureate or equivalent degree, as determined by the Secretary of the U.S. Department of Education) that normally requires at least four years b' **Black or African American**: A person having origins in any of the black racial groups of Africa.

Board (charges): Assume average cost for 19 meals per week or the maximum meal plan.

Books and supplies (costs): Average cost of books and supplies. Do not include unusual costs for special groups of students (e.g., engineering or art majors), unless they constitute Calendar system: The method by which an institution structures most of its courses for the academic year.

Campus Ministry: Religious student organizations (denominational or nondenominational) devoted to fostering religious life on college campuses. May also refer to Campus Crus

*Career and placement services: A range of services, including (often) the following: coordination of visits of employers to campus; aptitude and vocational testing; interest inver Carnegie units: One year of study or the equivalent in a secondary school subject.

Certificate: See Postsecondary award, certificate, or diploma.

Class rank: The relative numerical position of a student in his or her graduating class, calculated by the high school on the basis of grade-point average, whether weighted or unwei College-preparatory program: Courses in academic subjects (English, history and social studies, foreign languages, mathematics, science, and the arts) that stress preparation for Common Application: The standard application form distributed by the National Association of Secondary School Principals for a large number of private colleges who are memb *Community service program: Referral center for students wishing to perform volunteer work in the community or participate in volunteer activities coordinated by academic dep Commuter: A student who lives off campus in housing that is not owned by, operated by, or affiliated with the college. This category includes students who commute from home a Comprehensive transition and postsecondary program for students with intellectual disabilities: Programs designed to support postsecondary students with intellectual disabilities.

Continuous basis (for program enrollment): A calendar system classification that is used by institutions that enroll students at any time during the academic year. For example, a **Cooperative education program:** A program that provides for alternate class attendance and employment in business, industry, or government.

Cooperative housing: College-owned, -operated, or -affiliated housing in which students share room and board expenses and participate in household chores to reduce living experimentation of the students o

Credit: Recognition of attendance or performance in an instructional activity (course or program) that can be applied by a recipient toward the requirements for a degree, diploma, **Credit course:** A course that, if successfully completed, can be applied toward the number of courses required for achieving a degree, diploma, certificate, or other recognized post **Credit hour:** A unit of measure representing an hour (50 minutes) of instruction over a 15-week period in a semester or trimester system or a 10-week period in a quarter system. It **Cross-registration:** A system whereby students enrolled at one institution may take courses at another institution without having to apply to the second institution.

Deferred admission: The practice of permitting admitted students to postpone enrollment, usually for a period of one academic term or one year.

Degree: An award conferred by a college, university, or other postsecondary education institution as official recognition for the successful completion of a program of studies. **Degree-seeking students:** Students: Students enrolled in courses for credit who are recognized by the institution as seeking a degree or recognized postsecondary credential. At the undergrae **Differs by program (calendar system):** A calendar system classification that is used by institutions that have occupational/vocational programs of varying length. These schools n **Diploma:** See **Postsecondary award, certificate, or diploma.**

Distance learning: An option for earning course credit at off-campus locations via cable television, internet, satellite classes, videotapes, correspondence courses, or other means. **Doctor's degree-research/scholarship**: A Ph.D. or other doctor's degree that requires advanced work beyond the master's level, including the preparation and defense of a disserta **Doctor's degree-professional practice**: A doctor's degree that is conferred upon completion of a program providing the knowledge and skills for the recognition, credential, or lice **Doctor's degree-other**: A doctor's degree that does not meet the definition of a doctor's degree - research/scholarship or a doctor's degree - professional practice. **Double major:** Program in which students may complete two undergraduate programs of study simultaneously.

Dual enrollment: A program through which high school students may enroll in college courses while still enrolled in high school. Students are not required to apply for admission 1 **Early action plan:** An admission plan that allows students to apply and be notified of an admission decision well in advance of the regular notification dates. If admitted, the candie **Early admission:** A policy under which students who have not completed high school are admitted and enroll full time in college, usually after completion of their junior year. **Early decision plan:** A plan that permits students to apply and be notified of an admission decision (and financial aid offer if applicable) well in advance of the regular notification

Early decision plan: A plan that permits students to apply and be notified of an admission decision (and financial aid offer if applicable) well in advance of the regular notification English as a Second Language (ESL): A course of study designed specifically for students whose native language is not English.

Exchange student program-domestic: Any arrangement between a student and a college that permits study for a semester or more at another college in the United States withou External degree program: A program of study in which students earn credits toward a degree through independent study, college courses, proficiency examinations, and personal Extracurricular activities (as admission factor): Special consideration in the admissions process given for participation in both school and nonschool-related activities of interest First-time student: A student attending any institution for the first time at the level enrolled. Includes students enrolled in the fall term who attended a postsecondary institution for First-time, first-year student: A student attending any institution for the first time at the undergraduate level. Includes students enrolled in the fall term who attended college for t First-year student: A student who has completed less than the equivalent of 1 full year of undergraduate work; that is, less than 30 semester hours (in a 120-hour degree program) *New student orientation: Orientation addressing the academic, social, emotional, and intellectual issues involved in beginning college. May be a few hours or a few days in lengtl Full-time student (undergraduate): A student enrolled for 12 or more semester credits, 12 or more quarter credits, or 24 or more clock hours a week each term.

Geographical residence (as admission factor): Special consideration in the admission process given to students from a particular region, state, or country of residence.

Grade-point average (academic high school GPA): The sum of grade points a student has earned in secondary school divided by the number of courses taken. The most commor Graduate student: A student who holds a bachelor's or equivalent, and is taking courses at the post-baccalaureate level.

*Health services: Free or low cost on-campus primary and preventive health care available to students.

High school diploma or recognized equivalent: A document certifying the successful completion of a prescribed secondary school program of studies, or the attainment of satisfa

Hispanic or Latino: A person of Mexican, Puerto Rican, Cuban, South or Central American, or other Spanish culture or origin, regardless of race.

Honors program: Any special program for very able students offering the opportunity for educational enrichment, independent study, acceleration, or some combination of these. Independent study: Academic work chosen or designed by the student with the approval of the department concerned, under an instructor's supervision, and usually undertaken or In-state tuition: The tuition charged by institutions to those students who meet the state's or institution's residency requirements.

International student: See Nonresident.

International student group: Student groups that facilitate cultural dialogue, support a diverse campus, assist international students in acclimation and creating a social network. Internship: Any short-term, supervised work experience usually related to a student's major field, for which the student earns academic credit. The work can be full- or part-time, (*Learning center: Center offering assistance through tutors, workshops, computer programs, or audiovisual equipment in reading, writing, math, and skills such as taking notes, m

*Legal services: Free or low cost legal advice for a range of issues (personal and other).

Liberal arts/career combination: Program in which a student earns undergraduate degrees in two separate fields, one in a liberal arts major and the other in a professional or spec Living learning community: Residential programs that allow students to interact with students who share common interests. In addition to living together, students may also partic Master's degree: An award that requires the successful completion of a program of study of generally one or two full-time equivalent academic years of work beyond the bachelor' Minority affiliation (as admission factor): Special consideration in the admission process for members of designated racial/ethnic minority groups. *Minority student center: Center with programs, activities, and/or services intended to enhance the college experience of students of color.

Model United Nations: A simulation activity focusing on conflict resolution, globalization, and diplomacy. Assuming roles as foreign ambassadors and "delegates," students condu

Native Hawaiian or Other Pacific Islander: A person having origins in any of the original peoples of Hawaii, Guam, Samoa, or other Pacific Islands.

Nonresident: A person who is not a citizen or national of the United States and who is in this country on a visa or temporary basis and does not have the right to remain indefinitely ***On-campus day care:** Licensed day care for students' children (usually age 3 and up); usually for a fee.

Open admission: Admission policy under which virtually all secondary school graduates or students with GED equivalency diplomas are admitted without regard to academic reco **Other expenses (costs):** Include average costs for clothing, laundry, entertainment, medical (if not a required fee), and furnishings.

Out-of-state tuition: The tuition charged by institutions to those students who do not meet the institution's or state's residency requirements.

Part-time student (undergraduate): A student enrolled for fewer than 12 credits per semester or quarter, or fewer than 24 clock hours a week each term.

Permanent Resident or other eligible non-citizen: A person who is not a citizen or national of the United States and who has been admitted as a legal immigrant for the purpose (***Personal counseling**: One-on-one or group counseling with trained professionals for students who want to explore personal, educational, or vocational issues.

Post-baccalaureate certificate: An award that requires completion of an organized program of study requiring 18 credit hours beyond the bachelor's; designed for persons who ha **Post-master's certificate:** An award that requires completion of an organized program of study of 24 credit hours beyond the master's degree but does not meet the requirements c **Postsecondary award, certificate, or diploma:** Includes the following three IPEDS definitions for postsecondary awards, certificates, and diplomas of varying durations and credi

Less Than 1 Academic Year: Requires completion of an organized program of study at the postsecondary level (below the baccalaureate degree) in less than 1 academic year (2 se

At Least 1 But Less Than 2 Academic Years: Requires completion of an organized program of study at the postsecondary level (below the baccalaureate degree) in at least 1 but le

At Least 2 But Less Than 4 Academic Years: Requires completion of an organized program of study at the postsecondary level (below the baccalaureate degree) in at least 2 but le

Private institution: An educational institution controlled by a private individual(s) or by a nongovernmental agency, usually supported primarily by other than public funds, and op **Private for-profit institution:** A private institution in which the individual(s) or agency in control receives compensation, other than wages, rent, or other expenses for the assump **Private nonprofit institution:** A private institution in which the individual(s) or agency in control receives no compensation, other than wages, rent, or other expenses for the assump **Proprietary institution:** See **Private for-profit institution**.

Public institution: An educational institution whose programs and activities are operated by publicly elected or appointed school officials, and which is supported primarily by pub Quarter calendar system: A calendar system in which the academic year consists of three sessions called quarters of about 12 weeks each. The range may be from 10 to 15 weeks Race/ethnicity: Category used to describe groups to which individuals belong, identify with, or belong in the eyes of the community. The categories do not denote scientific definit Race/ethnicity unknown: Category used to classify students or employees whose race/ethnicity is not known and whom institutions are unable to place in one of the specified racia Recognized Postsecondary Credential: Includes both Title IV eligible degrees, certificates, and other recognized postsecondary credentials. Any credential that is received after c Religious affiliation/commitment (as admission factor): Special consideration given in the admission process for affiliation with a certain church or faith/religion, commitment t *Religious counseling: One-on-one or group counseling with trained professionals for students who want to explore religious problems or issues.

*Remedial services: Instructional courses designed for students deficient in the general competencies necessary for a regular postsecondary curriculum and educational setting. Required fees: Fixed sum charged to students for items not covered by tuition and required of such a large proportion of all students that the student who does NOT pay is the excer Room and board (charges)—on campus: Assume double occupancy in institutional housing and 19 meals per week (or maximum meal plan).

Secondary school record (as admission factor): Information maintained by the secondary school that may include such things as the student's high school transcript, class rank, C Semester calendar system: A calendar system that consists of two semesters during the academic year with about 16 weeks for each semester of instruction. There may be an addi Student-designed major: A program of study based on individual interests, designed with the assistance of an adviser.

Study abroad: Any arrangement by which a student completes part of the college program studying in another country. Can be at a campus abroad or through a cooperative agreen ***Summer session:** A summer session is shorter than a regular semester and not considered part of the academic year. It is not the third term of an institution operating on a trimest **Talent/ability (as admission factor):** Special consideration given to students with demonstrated talent/abilities in areas of interest to the institution (e.g., sports, the arts, languages **Teacher certification program:** Program designed to prepare students to meet the requirements for certification as teachers in elementary, middle/junior high, and secondary scho **Transfer applicant:** An individual who has fulfilled the institution's requirements to be considered for admission (including payment or waiving of the application fee, if any) and the state of the application fee, if any) and the state of the application fee, if any and the state of the application fee, if any and the state of the application fee, if any and the state of the application fee, if any and the state of the application fee, if any and the state of the application fee, if any and the state of the application fee, if any and the state of the application fee, if any and the state of the application fee, if any and the state of the application fee, if any and the state of the application fee, if any and the state of the application fee, if any and the state of the application fee, if any and the state of the application fee, if any application fee, if any and the state of the application fee, if any application f

Transfer student: A student entering the institution for the first time but known to have previously attended a postsecondary institution at the same level (e.g., undergraduate). The Transportation (costs): Assume two round trips to student's hometown per year for students in institutional housing or daily travel to and from your institution for commuter stude Trimester calendar system: An academic year consisting of 3 terms of about 15 weeks each.

Tuition: Amount of money charged to students for instructional services. Tuition may be charged per term, per course, or per credit.

*Tutoring: May range from one-on-one tutoring in specific subjects to tutoring in an area such as math, reading, or writing. Most tutors are college students; at some colleges, they

Unit: a standard of measurement representing hours of academic instruction (e.g., semester credit, quarter credit, clock hour).

Undergraduate: A student enrolled in a four- or five-year bachelor's degree program, an associate degree program, or a vocational or technical program below the baccalaureate. Undergraduate Research: Opportunities offered to undergraduate students to make original contributions in an academic discipline via the exploration of a specific research topic

*Veteran's counseling: Helps veterans and their dependents obtain benefits for their selected program and provides certifications to the Veteran's Administration. May also provides veteran's Administration. May also provides veteran's Administration and is sufficiently severe as to adversely affect educational performance.

Volunteer work (as admission factor): Special consideration given to students for activity done on a volunteer basis (e.g., tutoring, hospital care, working with the elderly or disat Wait list: List of students who meet the admission requirements but will only be offered a place in the class if space becomes available.

Weekend college: A program that allows students to take a complete course of study and attend classes only on weekends.

White: A person having origins in any of the original peoples of Europe, the Middle East, or North Africa.

*Women's center: Center with programs, academic activities, and/or services intended to promote an understanding of the evolving roles of women.

Work experience (as admission factor): Special consideration given to students who have been employed prior to application, whether for relevance to major, demonstration of e

Financial Aid Definitions

External scholarships and grants: Scholarships and grants received from outside (private) sources that students bring with them (e.g., Kiwanis, National Merit scholarships). The

Financial aid applicant: Any applicant who submits any one of the institutionally required financial aid applications/forms, such as the FAFSA.

Indebtedness: Aggregate dollar amount borrowed through any loan program (federal, state, subsidized, unsubsidized, private, etc.; excluding parent loans) while the student was er

Institutional scholarships and grants: Endowed scholarships, annual gifts and tuition funded grants for which the institution determines the recipient.

Financial need: As determined by your institution using the federal methodology and/or your institution's own standards.

Need-based aid: College-funded or college-administered award from institutional, state, federal, or other sources for which a student must have financial need to qualify. This inclu

Need-based scholarship or grant aid: Scholarships and grants from institutional, state, federal, or other sources for which a student must have financial need to qualify.

Need-based self-help aid: Loans and jobs from institutional, state, federal, or other sources for which a student must demonstrate financial need to qualify.

Non-need-based scholarship or grant aid: Scholarships and grants, gifts, or merit-based aid from institutional, state, federal, or other sources (including unrestricted funds or gift:

Note: Suggested order of precedence for counting non-need money as need-based:

- 1. Non-need institutional grants
- 2. Non-need tuition waivers
- 3. Non-need athletic awards
- 4. Non-need federal grants
- 5. Non-need state grants
- 6. Non-need outside grants
- 7. Non-need student loans
- 8. Non-need parent loans
- 9. Non-need work

Non-need-based self-help aid: Loans and jobs from institutional, state, or other sources for which a student need not demonstrate financial need to qualify.

Work study and employment: Federal and state work study aid, and any employment packaged by your institution in financial aid awards.

-	

ut not more than five years of full-time equivalent college-level work. This includes ALL bachelor's degrees conferred in a five-year cooperative (work-study plan) program. (A

ntories, personal counseling; help in resume writing, interviewing, launching the job search; listings for those students desiring employment and those seeking permanent positio

hay enroll students at specific times depending on the program desired. For example, a school might offer a two-month program in January, March, May, September, and Noven

ition based on original research, or the planning and execution of an original project demonstrating substantial artistic or scholarly achievement. Some examples of this type of conserve required for professional practice. The degree is awarded after a period of study such that the total time to the degree, including both pre-professional and professional pre-

date. Applicants agree to accept an offer of admission and, if admitted, to withdraw their applications from other colleges. There are three possible decisions for early decision

1 system of assigning numbers to grades counts four points for an A, three points for a B, two points for a C, one point for a D, and no points for an E or F. Unweighted GPA's a

of obtaining permanent resident status (and who holds either a registration card [Form I-551 or I-151], a Temporary Resident Card [Form I-688], or an Arrival-Departure Record

ompletion of a program that is eligible for Title IV federal student aid. Credentials that are awarded to recognize an individual's attainment of measurable technical or industry/

er system or the fourth term of an institution operating on a quarter calendar system. The institution may have 2 or more sessions occurring in the summer months. Some school

s and endowment income) awarded solely on the basis of academic achievement, merit, or any other non-need-based reason. When reporting questions H1 and H2, non-need-ba

cooperative plan provides for alternate class attendance and employment in business, industry, or government; thus, it allows students to combine actual work experience w

varation, equals at least six full-time equivalent academic years. Some of these degrees were formerly classified as "first-professional" and may include: Chiropractic (D.C. or

d [Form I-94] with a notation that conveys legal immigrant status, such as Section 207 Refugee, Section 208 Asylee, Conditional Entrant Parolee or Cuban-Haitian).

occupational skills necessary to obtain employment or advance within an industry occupation. (Generally based on standards developed or endorsed by employers or industry

r D.C.M.); Dentistry (D.D.S. or D.M.D.); Law (L.L.B. or J.D.); Medicine (M.D.); Optometry (O.D.); Osteopathic Medicine (D.O); Pharmacy (Pharm.D.); Podiatry (D.P.M., Pod.I

D., D.P.); or, Veterinary Medicine (D.V.M.), and others, as designated by the awarding institution.